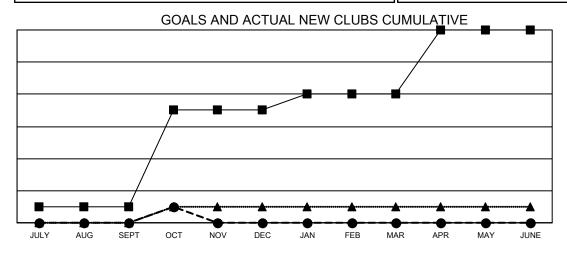


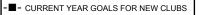
GAT MONTHLY MEMBERSHIP PROGRESS REPORT

Multiple District 1

Results as of: 10/31/2020 LOCATION: ILLINOIS

Clubs				Members				
	RESULTS FOR	R 2020-2021		RESULTS FOR 2020-2021				
QUARTER	NEW CLUB GOAL	NEW CLUBS	DROPPED CLUBS	QUARTER MEM	BER GROWTH NET GOAL	MEMBER GROWTH ACTUAL	DROPPED MEMBERS ACTUAL (including transfers)	
JULY/AUG/SEPT	1	0	1	JULY/AUG/SEPT	252	176	273	
OCT/NOV/DEC	6	1	0	OCT/NOV/DEC	212	80	78	
JAN/FEB/MAR	1	0	0	JAN/FEB/MAR	237	0	0	
APR/MAY/JUNE	4	0	0	APR/MAY/JUNE	162	0	0	

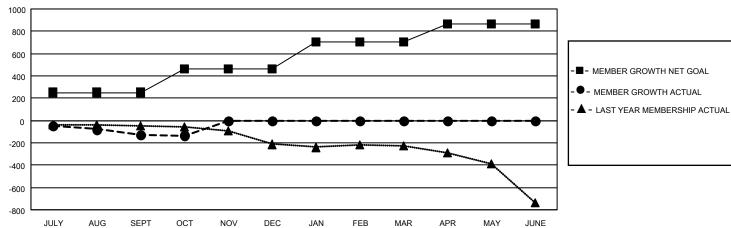




- CURRENT YEAR ACTUAL NEW CLUBS

- ▲ - LAST YEAR ACTUAL NEW CLUBS

GOALS AND ACTUAL MEMBERS CUMULATIVE



DROPPED CLUBS: 1		92 CLUBS OF 470 ADDED 1 OR MORE NEW MEMBERS	GENDER DISTRIBUTION MALE 9,765 (74.98%)		
DROPPED MEMBERS			FEMALE	3,259 (25.02%)	
DECEASED	81	CLICK HERE FOR CUMULATIVE	TOTAL FAMILY UNIT MEMBERS		1,862
CLUB CANCELLED 0 OTHER 270		MEMBERSHIP DATA	FAMILY MEMBERS PAYING HALF		004
					961
TOTAL	351		0000		